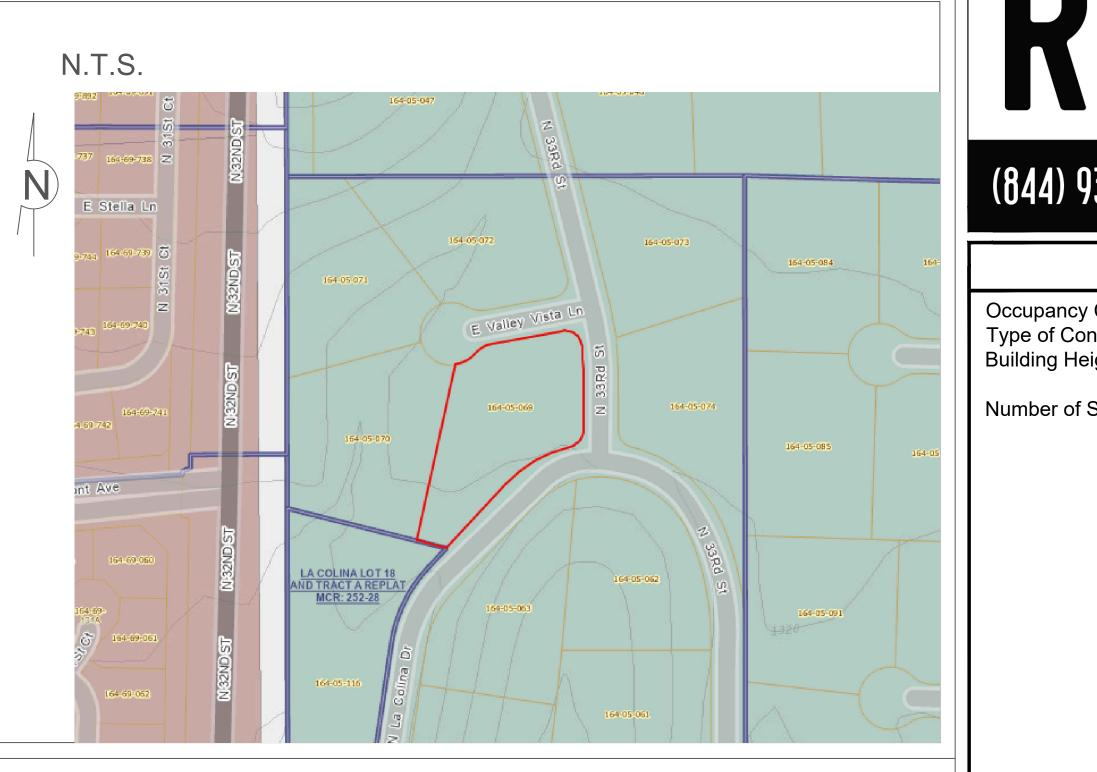


VICINITY MAP



SITE INFORMATION

APN	164-05-069
ADDRESS	3265 E VALLEY VISTA LN PARADISE VALLEY 85253
MCR	17735
LOT	19
SUBDIVISION	LA COLINA
LOT AREA	44181 sq ft.
ZIP	85253
ZONING	R-43

SHEET INDEX

	01	SITE PLAN
()2	BUILDING CODES
(03	ORIGINAL LAYOUT (FIRST FLOOR)
()4	ORIGINAL LAYOUT (SECOND FLOOR)
()5	REFLECTED CEILING PLAN (FIRST FLOOR)
(06	REFLECTED CEILING PLAN (SECOND FLOOR)
0	07	ELEVATIONS
(08	ELEVATIONS

AREA CALCULATION

					information c
	EXISTING	DEMO	ADD	TOTAL	with Rezio LL in part withou
LIVABLE (FIRST FLOOR)	6639 sq.ft.	-	-	6639 sq.ft.	law, copyright
LIVABLE (SECOND FLOOR)	5005 sq.ft.	-	-	5005 sq.ft.	
GARAGE	3184 sq.ft.	-	-	3184 sq.ft.	
COVERED PATIO	764 sq.ft.	-	-	764 sq.ft.	
					PROJECT:
					CLIENT:
TOTAL UNDERROOF	12408 sq.ft.			12408 sq.ft.	
TOTAL BUILDING FOOTPRINT	7403 sq.ft.				ADDRESS:
NOTE: MAXIMUM PERMISSIBLE COVERAGE IS 25%					
7403 DIVIDED BY LOT SQ. FT. 44181 EQUALS				SCALE	
NEW FLOOR AREA RATIO 16%			1/16"= 1'-0		

Contractor must verify all dimensions at project before proceeding with work. Dimensions intended for general permit use within +/- 1", anything requiring tighter tolerances requires field verification. These documents are instruments of professional service and the ormation contained within is incomplete unless used in conjunction th Rezio LLC. Use or reproduction of these documents in whole or part without written conset of Rezio LLC is in violation of common , copyrights, statutes and other reserved rights. These plans are on tice as copyrighted property of Rezio LLC.

SCALE: 1/16"= 1'-0"

FZIO
37-3946 • REZIOPRO.COM
NOTES:
v Classification: Residential instruction:Residential eight: Highest : 34'-0" Lowest : 9'-3" Stories: 2

SITE PLAN

JECT: 3265 E VALLEY VISTA LN

ENT: LINEAR COMPANIES LLC

3265 E VALLEY VISTA LN, PARADISE VALLEY, 85253

	·	
:	DATE:	SHEET NO:
)"	02.03.2023	1

TOWN Of PARADISE VALLEY

2015 International Residential Code 2015 International Building Code 2015 International Mechanical Code 2015 International Plumbing Code 2015 International Fuel Gas Code 2015 International Fire Code 2015 Int'l Property Maintenance Code 2014 National Electric Code 2015 International Energy Conservation Code

INTERNATIONAL RESIDENTIAL CODE Table R301.2 (1) data:

Ground Snow Lo Wind Design: Sp

Topog Seismic Design Weathering: Frost Depth: Termite: Winter Design T Ice Barrier Under Flood Hazards: Air Freezing Inde Mean Annual Te

INTERNATIONAL BUILDING CODE

Spectral Response Acceleration:

At rest Soil Press (Equivalent fluid weight): 60 psf/ft w/o soils report Active Soil Press (Equivalent fluid weight): 35 psf/ft w/o soils report



Building Safety Department 6401 E Lincoln Dr

CODES IN EFFECT

oad	0 psf
peed	115 mph (3 second gust
	Exposure B (site specific
graphic effects	No
Category:	B
	Negligible
	12 inches below finished
	Moderate to Heavy
emperature:	34° F
erlayment Req'd:	No
	NFIP 040049
ex:	0
emperature:	71.2° F

0.2 sec = 28.9% g1.0 sec = 8.5% g

Paradise Valley, AZ 85253 (480) 348-3692

t method)

d grade.



Contractor must verify all dimensions at project before proceeding with work. Dimensions intended for general permit use within +/- 1", anything requiring tighter tolerances requires field verification. These documents are instruments of professional service and the information contained within is incomplete unless used in conjunction with Rezio LLC. Use or reproduction of these documents in whole or in part without written conset of Rezio LLC is in violation of common law, copyrights, statutes and other reserved rights. These plans are on notice as copyrighted property of Rezio LLC. **BUILDING CODES**

PROJECT:

CLIENT:

ADDRESS

SCALE:

N/A

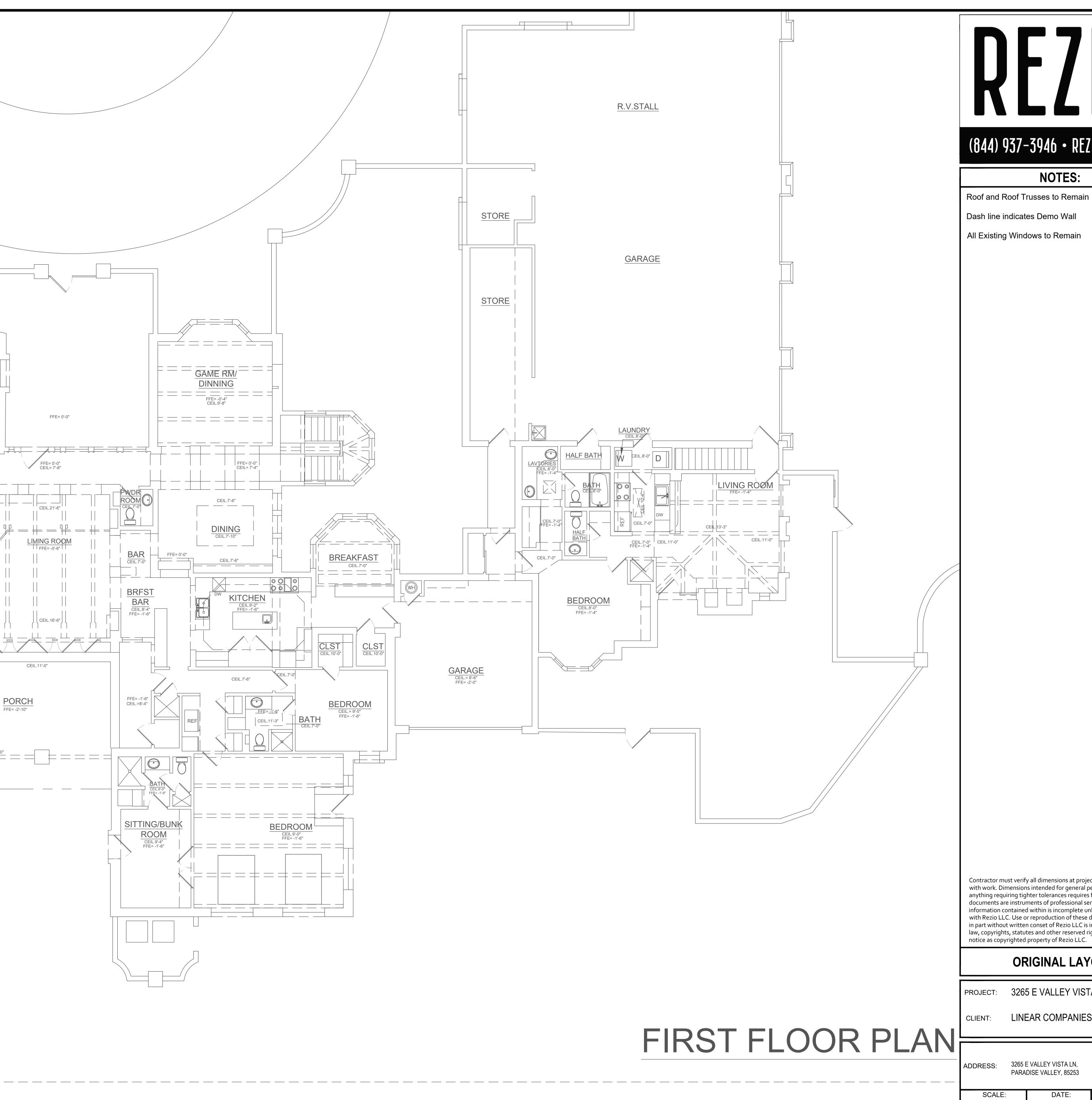
3265 E VALLEY VISTA LN

LINEAR COMPANIES LLC

3265 E VALLEY VISTA LN ARADISE VALLEY, 85253

SHEET NO: DATE: 02.03.2023

(WH) AC UNIT AC UNIT Ŵ CEIL.7'-10" FFE= 0'-0" CEIL.7'-0" BEDROOM CEIL.8'-0" FFE= 0'-0" FFE= 0'-0" CEIL.6'-9" FFE= 0'-0" CEIL.7'-3" FFE= 0'-0" FFE= 0'-0" CEIL= 7'-8" \bigcirc MASTER BATH CEIL.6'-10" FFE= 0'-0" Ell 21'-6 CEIL.7'-4" / FFE= 0'-0" IMING ROOM CEIL.7'-10" FFE= -1'-0" \bigcirc FFE= -0'-6" // CEIL.7'-4" FFE= 0'-0" / / /_____CEIL.8'-10" / ____// CEIL.7'-7" FFE= -1'-0"/ FFE= -1'-0" CEIL.16'-6" CLOSET CEIL.7'-9" FFE= 0'-0" CEIL.11'-0" CEIL.9'-7" FFE= -2'-0" PORCH FFE= -2'-10" DEN CEIL.9'-7" " HIGH WAI , CEIL.7'-3" CLOSET FFE= -2'-4 CEIL.7'-10" ≓ FFE= -3'-0" _____ CEIL. 10'-2" BEDROOM CEIL.7'-3" CEIL=12'-0" FFE= -2'-4"



3/16"=1'-0"

DISE VALLET, 03233	
DATE:	SHEET NO:
02.03.2023	3

ADDRESS: 3265 E VALLEY VISTA LN, PARADISE VALLEY, 85253

LINEAR COMPANIES LLC

PROJECT: 3265 E VALLEY VISTA LN

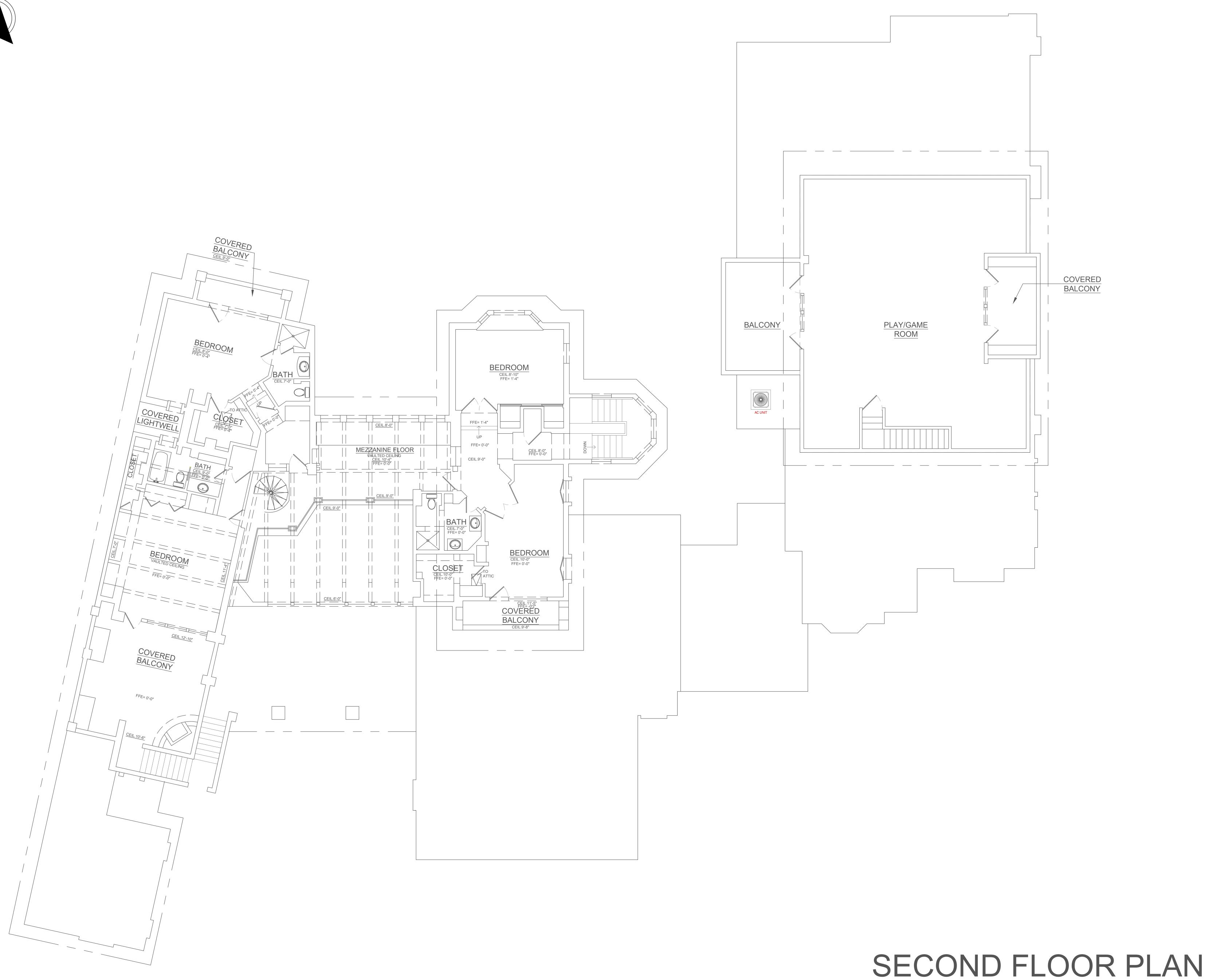
ORIGINAL LAYOUT

information contained within is incomplete unless used in conjunction with Rezio LLC. Use or reproduction of these documents in whole or in part without written conset of Rezio LLC is in violation of common law, copyrights, statutes and other reserved rights. These plans are on notice as copyrighted property of Rezio LLC.

Contractor must verify all dimensions at project before proceeding with work. Dimensions intended for general permit use within +/- 1", anything requiring tighter tolerances requires field verification. These documents are instruments of professional service and the

(844) 937-3946 • REZIOPRO.COM NOTES:





REZIO (844) 937-3946 • REZIOPRO.COM

Roof and Roof Trusses to Remain Dash line indicates Demo Wall All Existing Windows to Remain

Contractor must verify all dimensions at project before proceeding with work. Dimensions intended for general permit use within +/- 1", anything requiring tighter tolerances requires field verification. These documents are instruments of professional service and the information contained within is incomplete unless used in conjunction with Rezio LLC. Use or reproduction of these documents in whole or in part without written conset of Rezio LLC is in violation of common law, copyrights, statutes and other reserved rights. These plans are on notice as copyrighted property of Rezio LLC.

PROJECT: 3265 E VALLEY VISTA LN LINEAR COMPANIES LLC CLIENT:

3265 E VALLEY VISTA LN, PARADISE VALLEY, 85253 ADDRESS:

> SCALE: 3/16"=1'-0"

NOTES:

ORIGINAL LAYOUT

DATE:

02.03.2023

SHEET NO:

4





Emergency escape and rescue openings exist in all bedrooms. (R310.1)

SCALE: 1/4"=1'



(844) 937-3946 • REZIOPRO.COM

Solid filling indicates new walls

Shower area walls shall be finished with a smooth, hard non-absorbent surface, such as ceramic tile, to a height of not less than 72 inches above the drain inlet. Cement, fiber-cement or glass mat gypsum backers installed in accordance with manufacturers' recommendations shall be used as backers for wall tile in tub and shower areas and wall panels in shower areas. (R702.4.2)

Shower doors shall have safety glazing; hinged shower doors shall open outward. (R308.4.5 & P2708.1)

Existing 1-3/8" solid wood / solid 20-minute fire-rated self-closing doors between residence and garage. (R302.5.1)

VERIFY AND MAINTAIN REQUIRED HORIZONTAL AND VERTICAL CLEARANCES ABOVE THE FINISHED COUNTERTOP SURFACE BEFORE ORDERING OR INSTALLING CABINETS.

Contractor must verify all dimensions at project before proceeding with work. Dimensions intended for general permit use within +/- 1", anything requiring tighter tolerances requires field verification. These documents are instruments of professional service and the information contained within is incomplete unless used in conjunction with Rezio LLC. Use or reproduction of these documents in whole or in part without written conset of Rezio LLC is in violation of common law, copyrights, statutes and other reserved rights. These plans are on notice as copyrighted property of Rezio LLC.

DESIGN LAYOUT

PROJECT: 3265 E VALLEY VISTA LN

CLIENT: LINEAR COMPANIES LLC

ADDRESS: 3265 E VALLEY VISTA LN, PARADISE VALLEY, 85253

17404	DIOL WALLET, 00200	
	DATE:	SHEET NO:
	02.03.2023	4

EAST	ELEVA	TION

R <u>OOF LEV</u> EL	
2ND CEILING LEVEL	
2 <u>ND LEVEL</u> FF	
1st Level FF —Pa tio F E Grade	



